

2013 NIROPS Close-out National Summary

November 6, 2013
National Interagency Fire Center

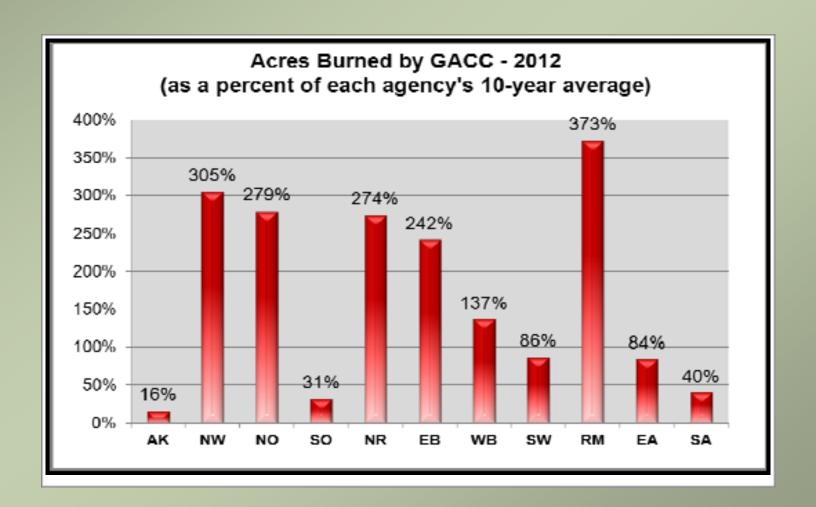


2013 – A Tragic Year

- Yarnell Hill and other fire fatalities
- Went to Preparedness Level 5 for the first time since 2008 and yet.....
- Acreage burned was 60% of the 10 year average (and 44% of 2012)



2013 – Distribution by GACC

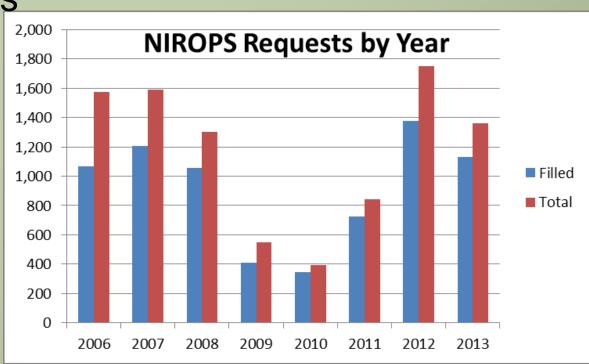


NATIONAL AND OPERATIONS



2013 NIROPS Requests

- Still a busy season
- Third highest number of orders filled after 2012 and 2007
- 1,362 total requests
- 1,129 filled
- UTF rate of 17%

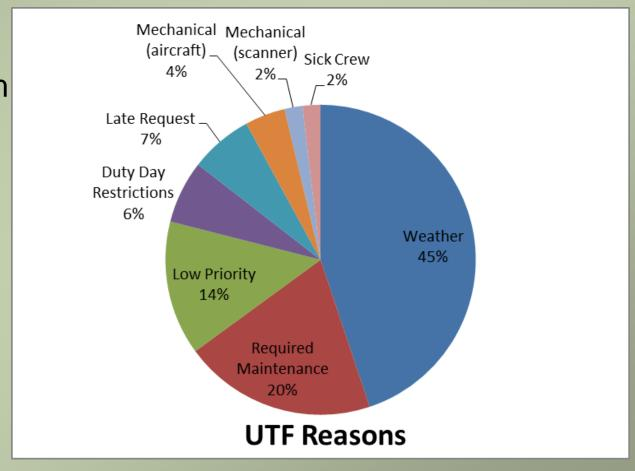






UTFs (Unable to Fill)

- 214 total UTFs
- UTF rate drops from 17% to 10% when weather UTFs are not counted

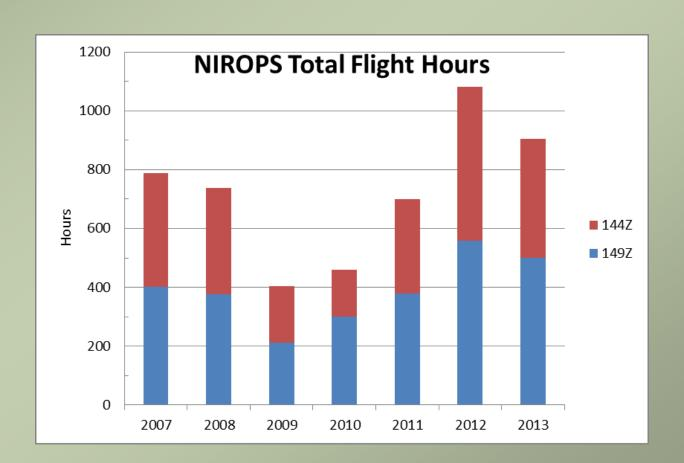


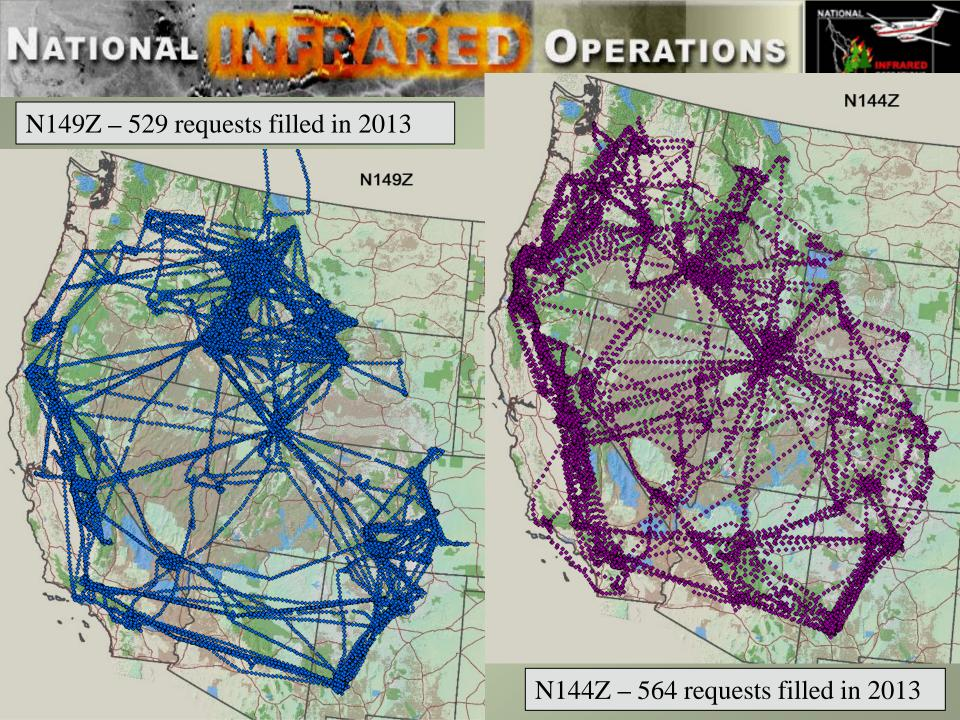


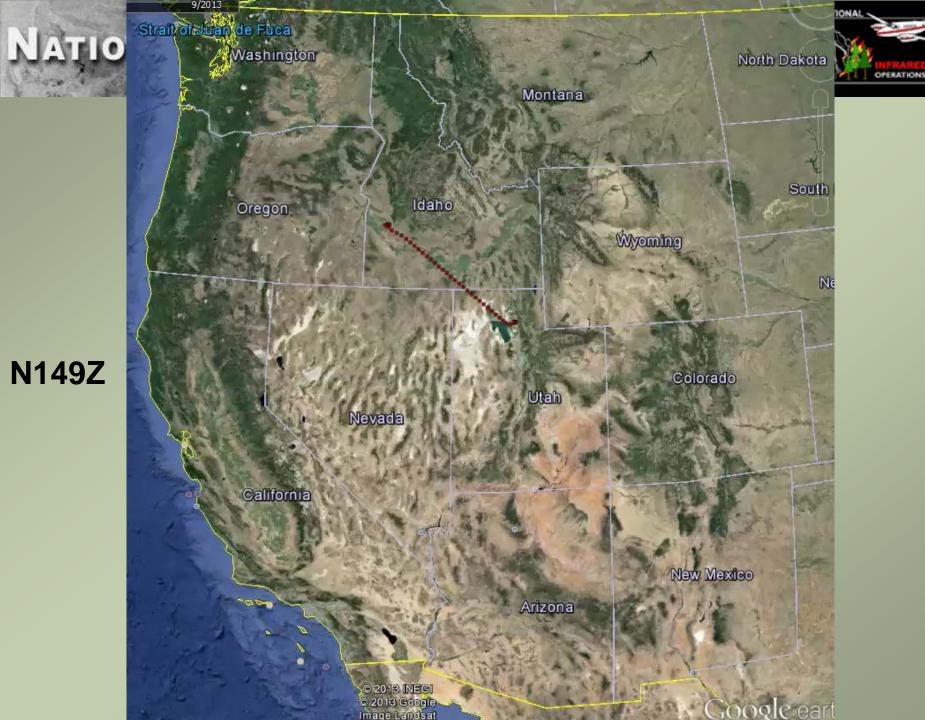


2013 NIROPS Flight Hours

905 hours flown









N144Z



NATIONAL WELL OPERATIONS



Extended Support to numerous incidents

- Butler/Forks (CA) 45 flights
- Rim (CA) − 37 flights
- Corral Complex (CA) 35 flights
- Big Windy Complex (OR) − 32 flights
- Silver (NM) − 31 flights
- Labrador (OR) 30 flights
- Whiskey Complex (OR) 29 flights
- Papoose (ID) − 28 flights
- ▼ Thunder City (ID) 28 flights

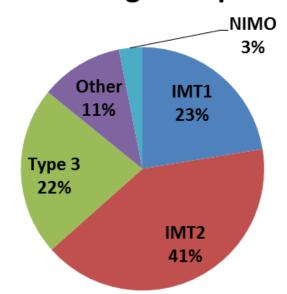




Who is Requesting?

- 2013 was the first year we captured this information on the flight requests
- Very good response
- Need to make sure info is updated for transitions

NIROPS Flight Requests



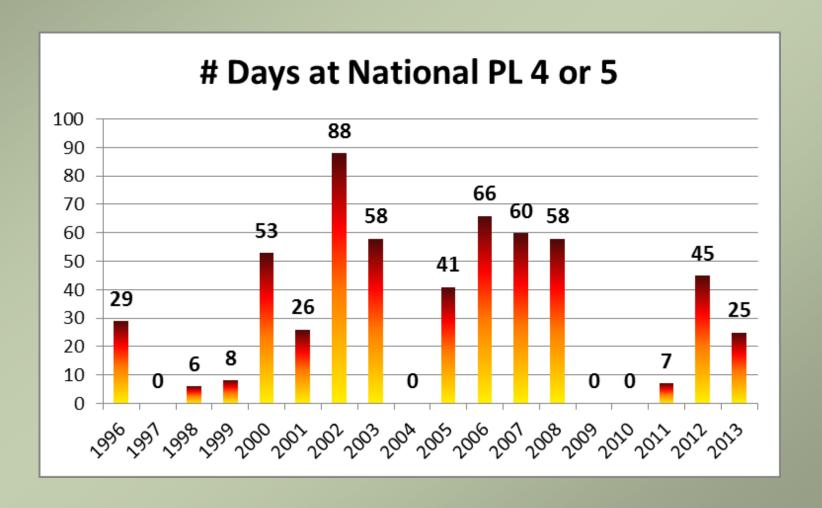


An Excellent Team Effort!

- IR Techs 4 man rotation
- Pilots 4 FS, 2 contract
- 38 different IRINs, 9 trainees got assignments (7 qualified)
- National IR desk staffed from 8/14 to 9/10 (28 days) by 2 different IRCNs
- Aircraft 3 (Firehawk) coverage key for covering Alaska requests - AC3 liaison at RSAC
- First time at PL5 since 2008



Next Year?.....



NATIONAL OPERATIONS



Next Year?....

